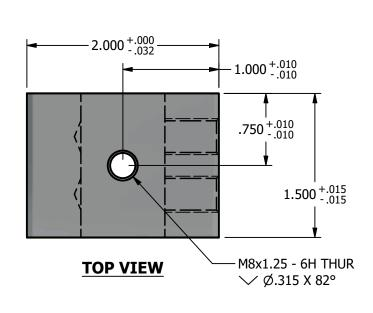
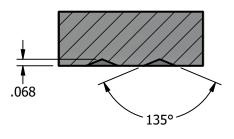
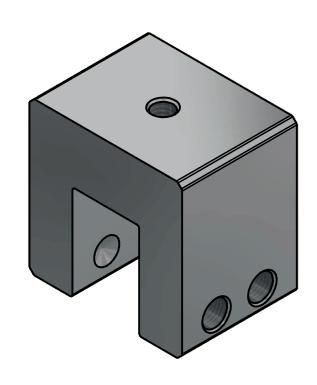
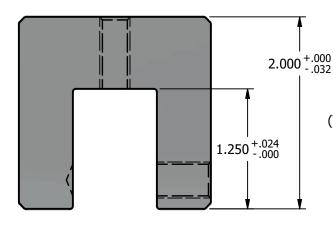
## \*\*\* SCI PRODUCT CUT SHEET \*\*\*







### **SECTION A-A**



3/8-24 UNF - 3B √ Ø.375 X 82° (TYP. AT 2 LOCATIONS) .300 + .015 .600 +.005 .450 +.010

### **FRONT VIEW**

FOR CLARITY THIS DRAWING IS NOT TO SCALE.

NOTES:

- 2.
- CONTACT THE MANUFACTURER FOR RECOMMENDED LAYOUTS, SPACING AND ADDITIONAL DETAILS.
  INSTALLATION MUST BE COMPLETED WITH THE MANUFACTURERS WRITTEN SPECIFICATIONS AND INSTALLATION INSTRUCTIONS. 3.
- THESE DRAWINGS ARE SUBJECT TO CHANGE WITHOUT NOTICE.

# CONNECTIONS INTERNATIONAL THE FUTURE OF SOLAR ATTACHMENTS

#### 4800 METALMASTER WAY - McHENRY, IL 60050

PHONE: 800.815.7652 WEBSITE: WWW.SOLARCONNECTIONS.COM FAX: 815.455.4367 E-MAIL: INFO@SOLARCONNECTIONS.COM

#### **PV CUBE Standard-2SS**

DRAWN BY:	TKunach	T
DATE:	3/20/2024	IS
SCALE:	N.T.S.	IN
MATERIAL:	Aluminum	l'''

HE INFORMATION HEREIN IS CONFIDENTIAL AND PROPRIETARY AND S NOT TO BE DISCLOSED OR DELIVERED TO THIRD PARTIES VITHOUT THE PRIOR WRITTEN CONSENT OF SOLAR CONNECTIONS NTERNATIONAL, INC.

**RIGHT VIEW**